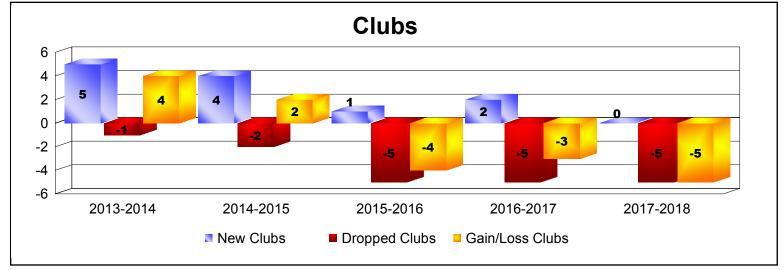
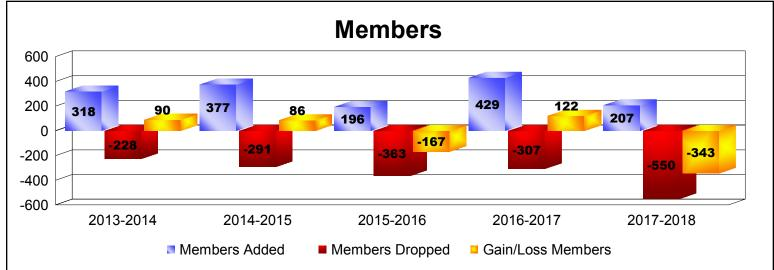
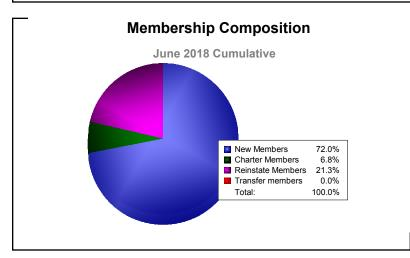
District F 2

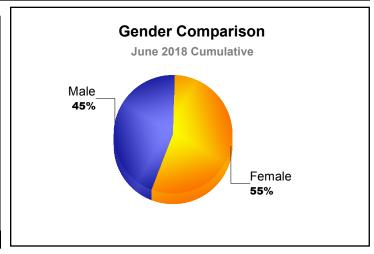
As of June 2018 Cumulative

Year	New Clubs	Dropped Clubs	Gain/ Loss Clubs	New Members	Charter Members	Reinstate Members	Transfer Members	Total Member Added	Total Members Dropped	Gain/ Loss Members
2013-2014	5	-1	4	187	123	7	1	318	-228	90
2014-2015	4	-2	2	219	128	29	1	377	-291	86
2015-2016	1	-5	-4	141	39	15	1	196	-363	-167
2016-2017	2	-5	-3	345	60	23	1	429	-307	122
2017-2018	0	-5	-5	149	14	44	0	207	-550	-343
Average	2	-4	-1	208	73	24	1	305	-348	-42









MBR0065 Page 1 of 1 8/27/2018 9:27:43AM